



NEVADA'S ECONOMIC GROWTH AND WORKFORCE IMPLICATIONS

June 28, 2018



NEVADA'S ECONOMIC GROWTH OVER THE PAST 7 YEARS





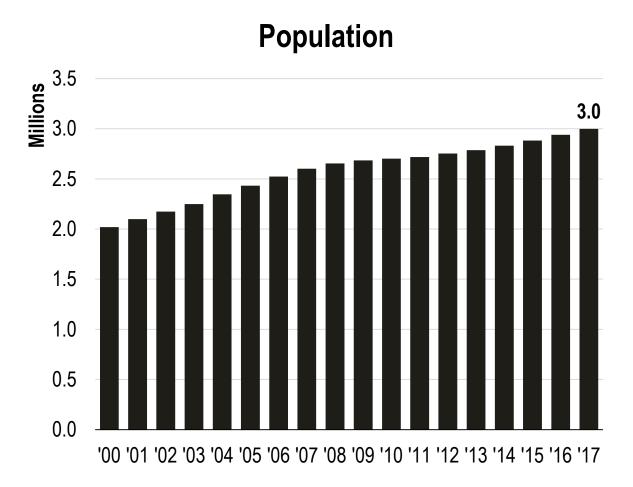
+279,869

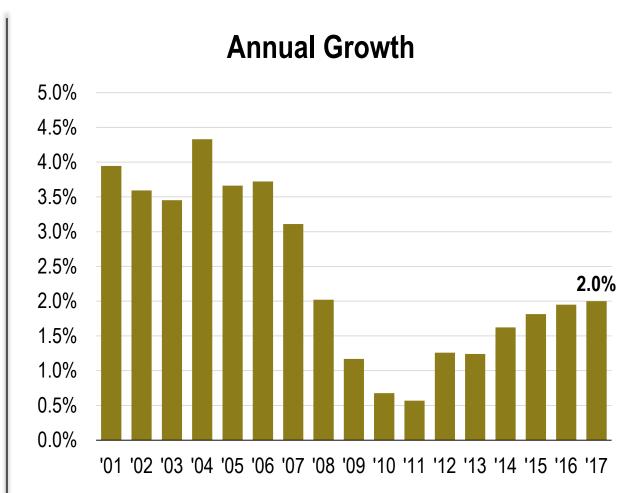






Nevada Population





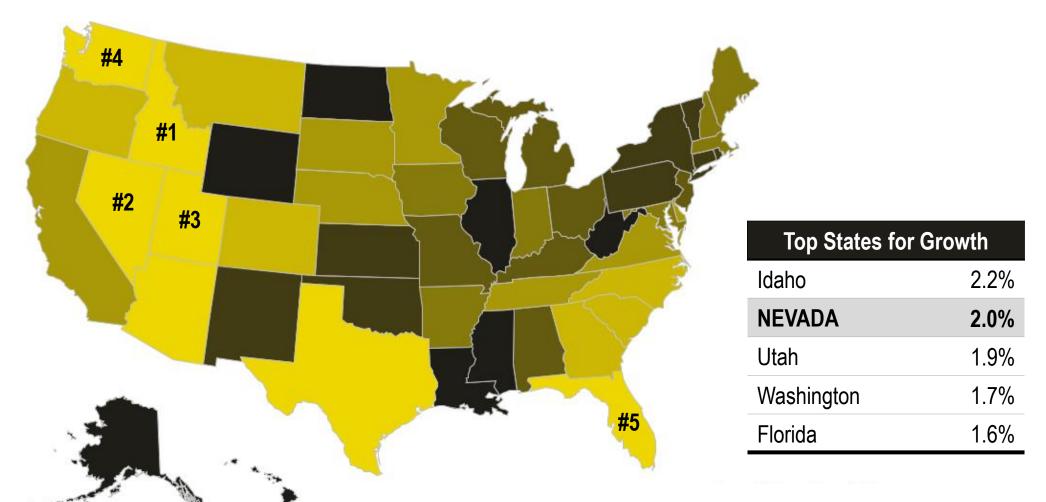
Source: U.S. Census Bureau



APPLIED ANALYSIS

Population Growth

2016-2017



Source: U.S. Census Bureau

Population

-1.0% to 0.0% 0.0% to 0.3%

0.3% to 0.4% 0.4% to 0.6% 0.6% to 1.1% 1.1% to 1.4% > 1.4%

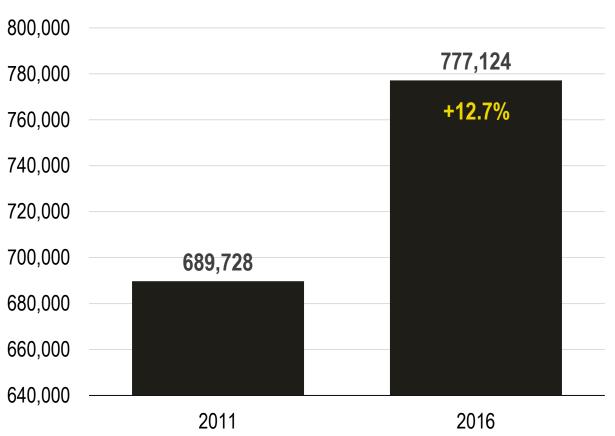






More People are Staying in Nevada





26.4%

Nevada Residents Were Born in Nevada





Source: U.S. Census Bureau (Latest Available Data)



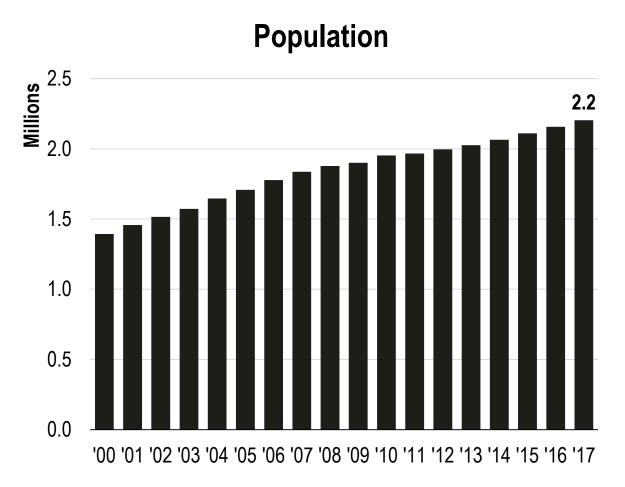
73.5%

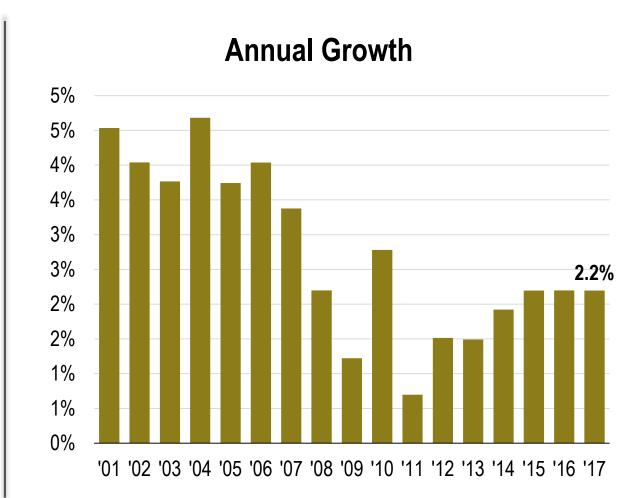






Clark County Population





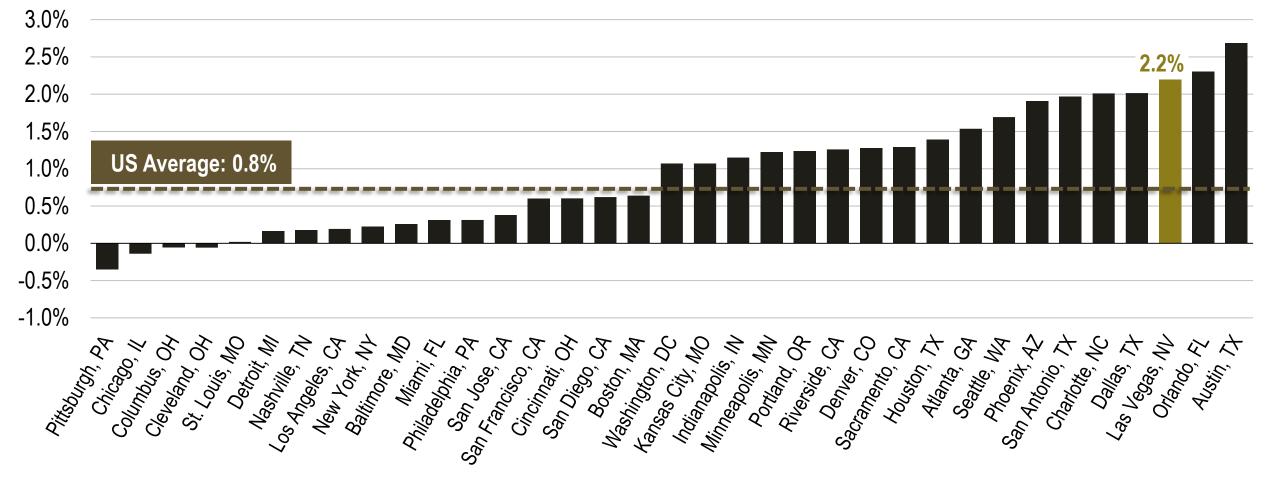
Source: U.S. Census Bureau





Population Growth

Top 35 MSAs with 1 Million+ Residents



Source: U.S. Census Bureau (2016-2017)



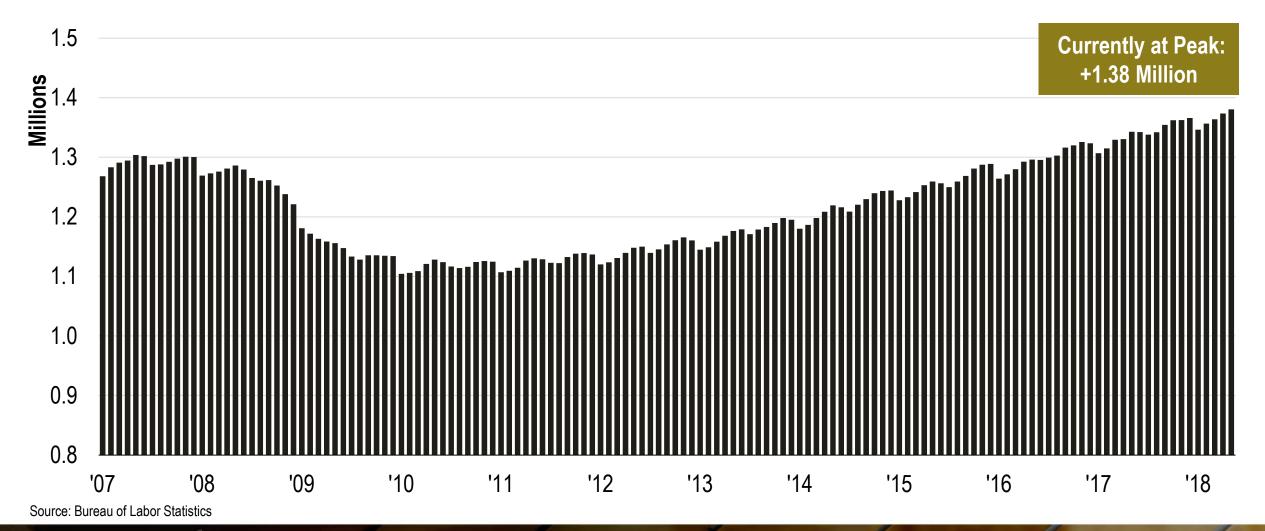


+3,073





Nevada Employment

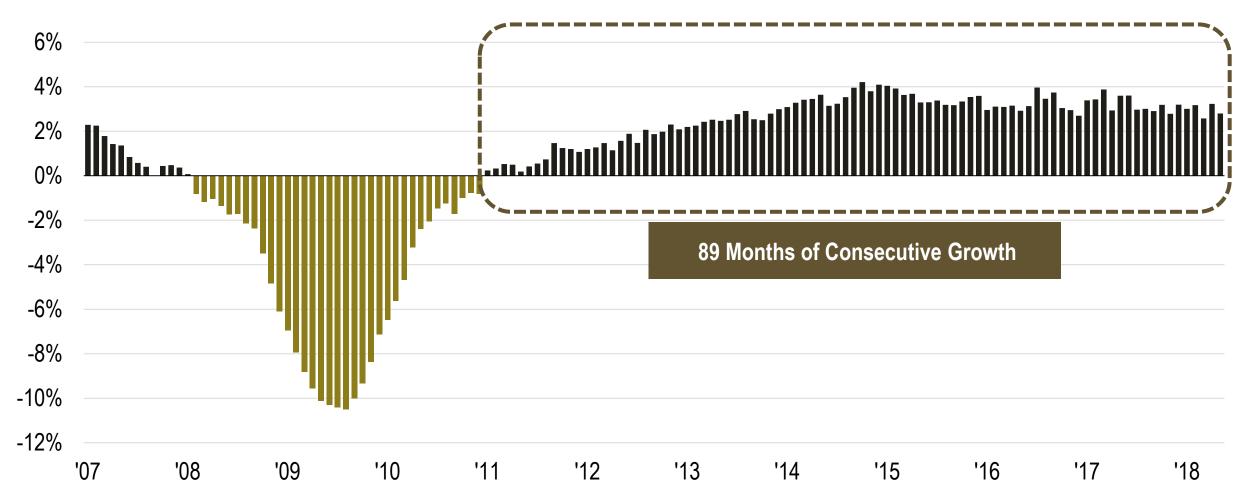






Nevada Employment Growth

Year-Over-Year





Source: Bureau of Labor Statistics





Nevada Employment Growth

Pre-Recession Peak (May 2007) to Present

Education and Health Services

Trade, Transportation and Utilities

Leisure and Hospitality

Manufacturing

Government

Professional and Business Services

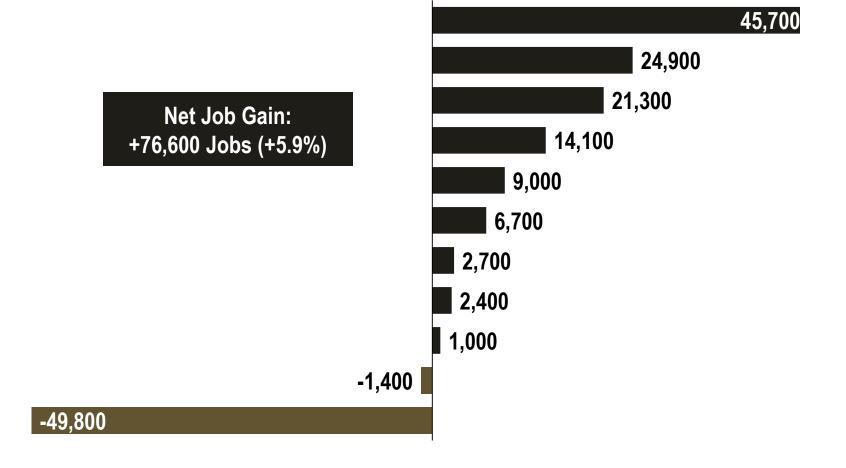
Mining and Logging

Other Services

Financial Activities

Information

Construction



Source: Bureau of Labor Statistics







Nevada Employment Growth

May 2017 to May 2018

Manufacturing

Trade, Transportation, and Utilities

Government

Education and Health Services

Professional and Business Services

Construction

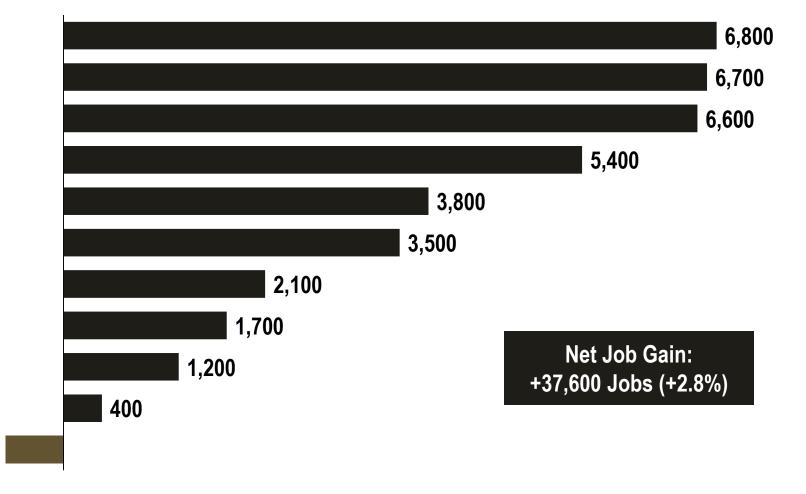
Other Services

Leisure and Hospitality Services

Financial Activities

Mining and Logging

Information -600



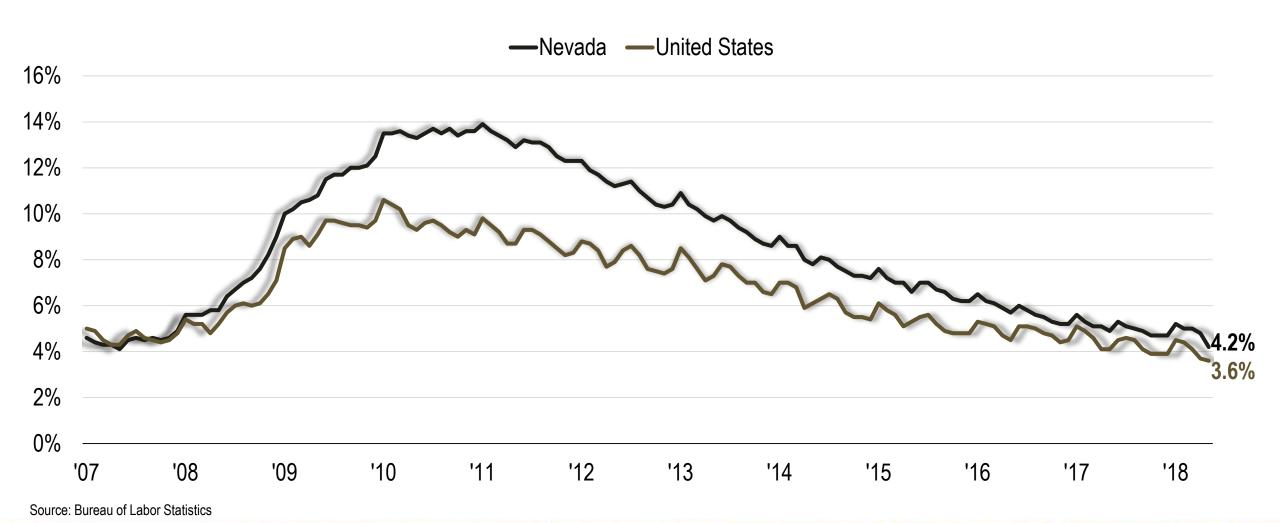
Source: Bureau of Labor Statistics







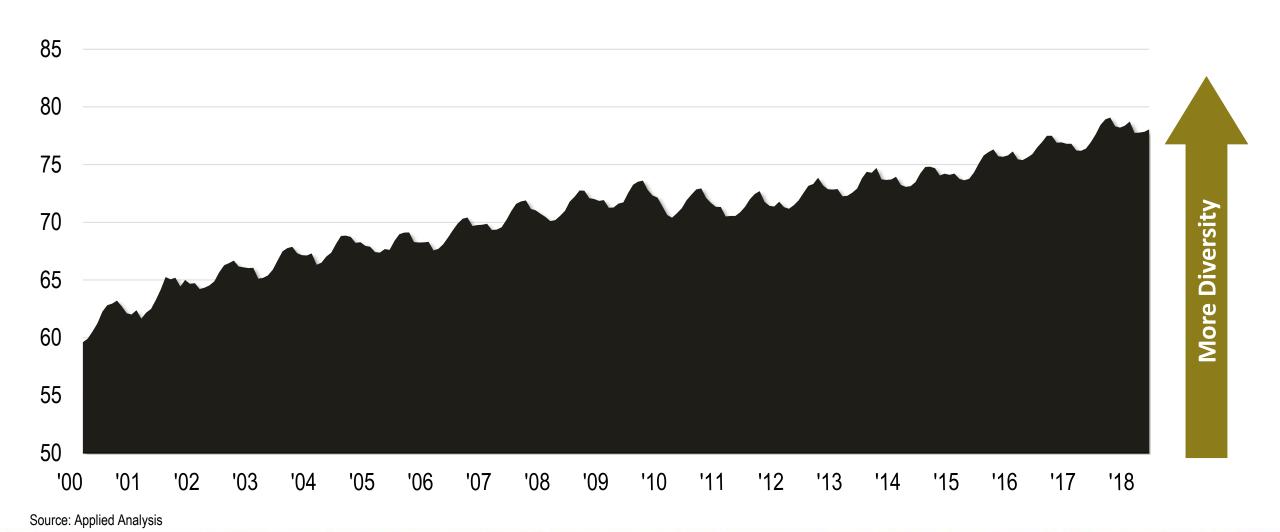
Unemployment Rate







Nevada Hachman Diversity Index







WHAT IF WE REACHED OUR JOB-CREATING POTENTIAL?








Professional & Business Services



+8,000









Education & Health Services







+162,000





NEVADA'S FUTURE WORKFORCE





If Nevada was to retain all workers currently in the labor force, then over the next 12 years...











If Nevada was to retain all students currently enrolled Nevada's education system, then over the next 12 years...









If Nevada was to retain all students currently enrolled Nevada's universities, then over the next 12 years...

















INITIATIVES TO PREPARE THE FUTURE WORKFORCE





Nevada Workforce Development Programs

- Workforce Innovations for a New Nevada (WINN Fund)
- STEM Challenge Grants (OSIT)
- New Skills for Youth Grant (LifeWorks)
- Career and College Ready Diploma
- Jobs for America's Graduates
- Career and Technical Education Expansion
- Dual-enrollment Expansion
- Nevadaworks
- Nevada Workforce Connections

















LASVEGAS REVIEW-JOURNAL

TESLA HIRING CCSD GRADUATES AS IT WORKS TO MEET HIRING GOALS

"The Clark County School District is helping Tesla grow its local workforce... The company plans to hire about 50 high school students annually through its workbased learning initiative."

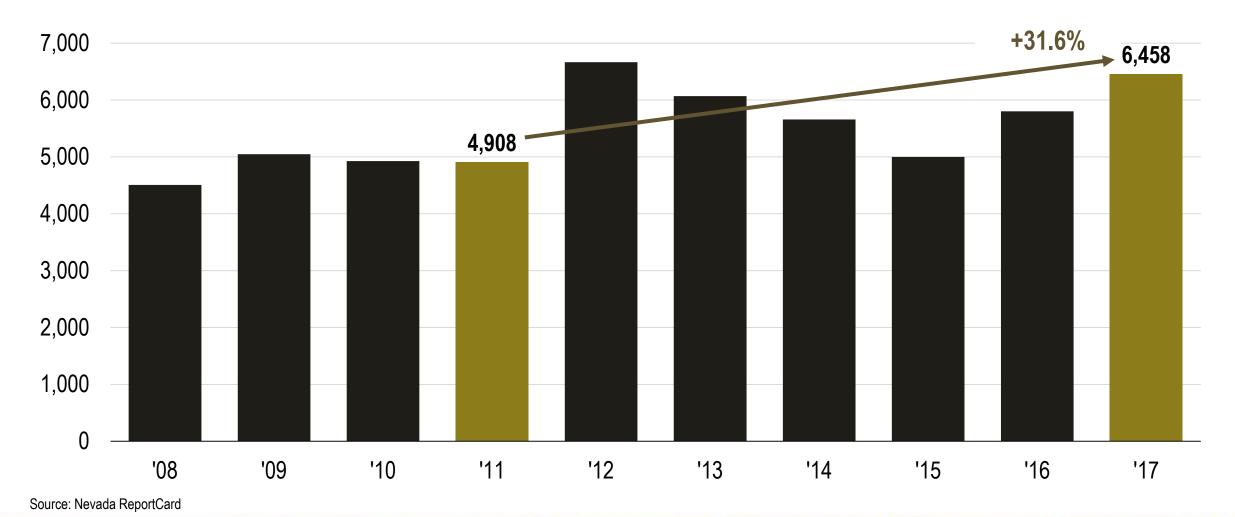
Source: Las Vegas Review Journal, 5/25/2018





Students Completing CTE Programs

Nevada



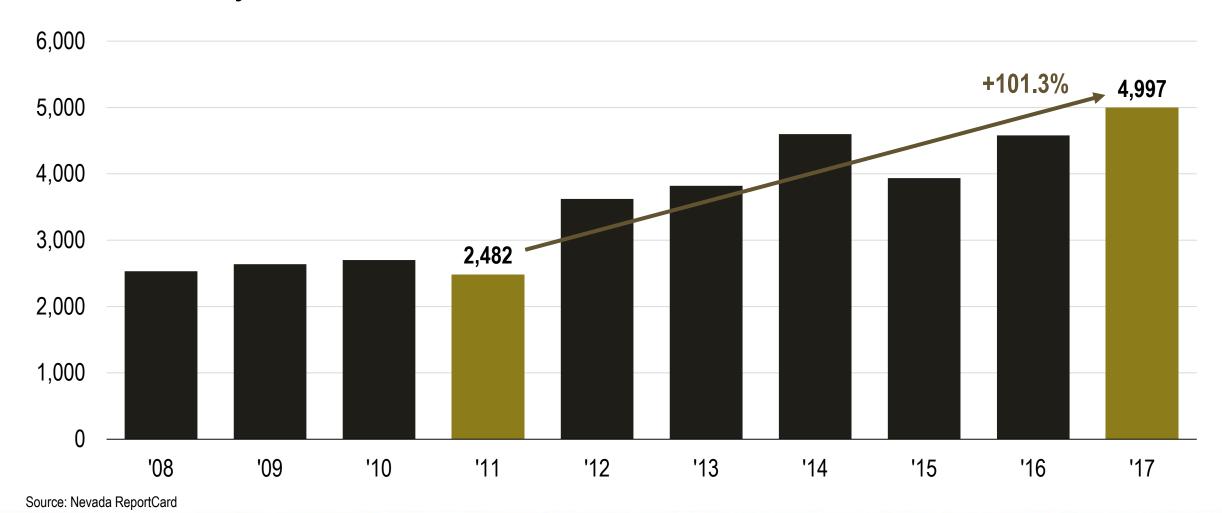






Students Completing CTE Programs

Clark County







LAS VEGAS SUN

GROUP SELECTS LAS VEGAS IN EFFORT TO BOOST EDUCATION BEYOND HIGH SCHOOL

"Talent Hubs works toward raising the nation's **post-secondary education levels to 60 percent** by 2025, striving to eliminate disparities in educational outcomes for Native American, African-American and Latino populations."

Source: Las Vegas Sun, 6/10/2018





UNLV Degrees Granted by College

College	2010-2011	2016-2017
Liberal Arts	16.0%	15.2%
Urban Affairs	11.8%	14.4%
Business	16.1%	14.3%
Education	14.7%	12.1%
Hotel Administration	13.4%	10.9%
Sciences	4.8%	6.3%
Fine Arts	6.3%	6.2%
Allied Health Sciences	4.1%	6.1%
Engineering	4.8%	5.1%
Nursing	2.4%	3.0%
Law	2.4%	2.6%
Community Health Sciences	1.9%	2.3%
Dental Medicine	1.4%	1.4%

5,520 Degrees Granted in 2016-2017

25.9%

Share of Masters & Doctorate Degrees in 2016-2017







UNLV Degrees Granted by College

College	2010-2011	2016-2017
Liberal Arts	16.0%	15.2%
Urban Affairs	11.8%	14.4%
Business	16.1%	14.3%
Education	14.7%	12.1%
Hotel Administration	13.4%	10.9%
Sciences	4.8%	6.3%
Fine Arts	6.3%	6.2%
Allied Health Sciences	4.1%	6.1%
Engineering	4.8%	5.1%
Nursing	2.4%	3.0%
Law	2.4%	2.6%
Community Health Sciences	1.9%	2.3%
Dental Medicine	1.4%	1.4%

+2.0%

Increase in Allied Health Sciences Degrees

+0.7%

Increase in Nursing Degrees







UNLV Degrees Granted by College

College	2010-2011	2016-2017
Liberal Arts	16.0%	15.2%
Urban Affairs	11.8%	14.4%
Business	16.1%	14.3%
Education	14.7%	12.1%
Hotel Administration	13.4%	10.9%
Sciences	4.8%	6.3%
Fine Arts	6.3%	6.2%
Allied Health Sciences	4.1%	6.1%
Engineering	4.8%	5.1%
Nursing	2.4%	3.0%
Law	2.4%	2.6%
Community Health Sciences	1.9%	2.3%
Dental Medicine	1.4%	1.4%

+1.5%

Increase in Sciences Degrees

+0.3%

Increase in Engineering Degrees







LASVEGAS REVIEW-JOURNAL

NEVADA ADDS ANOTHER APPRENTICESHIP PROGRAM

"Truckee Meadows Community College will work with Panasonic, Renown Health and others to train maintenance mechanics, machine operators, production operators and certified nursing assistants."

Source: Las Vegas Review Journal, 2/16/2018







NEVADA GOED BOARD APPROVES 12 COMPANIES, CREATING 700 JOBS AND \$275 MILLION IN CAPITAL INVESTMENTS

"TMCC will train student in **data analytics** to meet strong demand in that field... CSN will improve the **health care workforce pipeline** through the development of home health care, nursing assistant, and health technology programs."

Source: Nevada Business, 5/22/2018







LASVEGAS REVIEW-JOURNAL

NEVADA ROLLS OUT PYRAMID-STYLE DRONE-TRAINING PROGRAM

"The **Nevada Institute for Autonomous Systems** and New York-based training and education provider **SkyOp** announced a partnership in July for the institute to offer **SkyOp drone training programs** in Nevada, Arizona, California, Utah, Washington, Idaho and Colorado."

Source: Las Vegas Review Journal, 8/21/2017





WHAT NEEDS TO HAPPEN NEXT









- High school programs to better prepare students for the workforce or higher education
- Furthering STEM knowledge
- ✓ Career alignment and life skills readiness
- Higher education and training programs geared toward high-demand industries
- Increasing internship and apprenticeship opportunities
- Provide a basis for life-long learning and career growth











NEVADA'S ECONOMIC GROWTH AND WORKFORCE IMPLICATIONS

June 28, 2018

